

The surveillance programme for *Salmonella* spp. in live animals, eggs and meat in Norway 2021



The surveillance programme for *Salmonella spp*. in live animals, eggs and meat in Norway 2021

#### **Authors**

Berit Tafjord Heier, Petter Hopp, Jorunn Mork, Bjarne Bergsjø

### Suggested citation

Heier, Berit Tafjord, Hopp, Petter, Mork, Jorunn, Bergsjø, Bjarne. The surveillance programme for *Salmonella* spp. in live animals, eggs and meat in Norway 2021. Surveillance program report. Veterinærinstituttet 2022. © Norwegian Veterinary Institute, copy permitted with citation

## Quality controlled by

Merete Hofshagen, Director of Animal Health, Animal Welfare and Food Safety, Norwegian Veterinary Institute

### **Published**

2022 on www.vetinst.no
ISSN 1890-3290 (electronic edition)
© Norwegian Veterinary Institute 2022

#### Commissioned by

Norwegian Food Safety Authority



### Colophon

Cover design: Reine Linjer Cover photo: Eivind Røhne

www.vetinst.no

# Content

Summary	
Introduction	
Aims	
Materials and methods	4
Sampling scheme for live animals	4
Sampling scheme for fresh meat	6
Laboratory methods	6
Results	7
Live animals	7
Fresh meat	9
Discussion	9
References	

## **Summary**

The Salmonella surveillance programmes in 2021 documents that the Norwegian population of cattle, swine and poultry are only sporadically infected. The estimated prevalence is below 0.2% in all examined populations.

## Introduction

The occurrence of *Salmonella* in Norwegian production animals and animal products is very low compared to most other countries, and has been so during the last decades.

The number of salmonellosis cases in humans has decreased in Europe over the past 10 years. The reduced prevalence of *Salmonella* in European poultry is presumed to contribute to the observed reduction. The number of cases infected in Norway has remained relatively stable in the last 10 years but decreased in 2020 and 2021, probably due to measurements against the COVID-19 pandemic in Norway.

As it is very important to maintain this favourable situation in Norway, the Norwegian *Salmonella* surveillance programmes (2) were established in 1995, and launched simultaneously with comparable programmes in Sweden and Finland (3,4). The program for poultry was revised and updated in 2006. The programmes are approved by the EU Commission (5), allowing Norway to require additional guarantees regarding *Salmonella* when importing live animals and food products of animal origin from the European Union.

The surveillance covers live animals and meat of pigs and cattle and live poultry, poultry meat and eggs. Any *Salmonella* isolated in the programmes, irrespective of serovar, is notifiable to the Norwegian Food Safety Authority. When *Salmonella* is isolated, action is taken to eliminate the infection, prevent transmission, and prevent contamination of food products. The Norwegian Veterinary Institute coordinates the surveillance programmes, examines the faecal samples and reports the results. Approved commercial laboratories perform the examination of samples collected at slaughterhouses and cutting plants.

## **Aims**

The aims of the programmes are to ensure that Norwegian food-producing animals and food products of animal origin are virtually free from *Salmonella*, to provide reliable documentation of the prevalence of *Salmonella* in the livestock populations and their products, and to prevent an increased occurrence of *Salmonella* in Norway.

## Materials and methods

The *Salmonella* surveillance programme for live animals includes examination of faecal samples (including boot swabs) from swine and poultry, and lymph node samples from cattle and swine (at least five ileo-caecal lymph nodes from each animal) and dust samples from adult breeding flocks and broilers.

The Salmonella surveillance programme for fresh meat includes examination of swab samples from cattle and swine carcasses, and samples of crushed meat from red meat cutting plants and cold stores.

The number of samples requested in the different parts of the programmes is estimated to be sufficient to detect at least one *Salmonella* positive sample if the prevalence in the population is at least 0.1%, with a confidence level of 95%, assuming a 100% sensitive test.

## Sampling scheme for live animals

### **Poultry**

The present *Salmonella* programme has been established pursuant to Article 5 of regulation (EC) 2160/2003 of the European Parliament and of the Council of 17 November 2003 on the control of *Salmonella* and other specified food-borne zoonotic agents (6).

All breeder flocks and commercial production flocks are included in the surveillance programme. All breeder flocks are sampled in accordance with Table 1. All layer flocks are sampled twice during the rearing period and every 15 weeks during the egg laying period (Table 1), whilst broiler flocks and flocks of turkeys, ducks and geese other than breeders are sampled one to three weeks before slaughter (Table 1). Result of the testing must be available before slaughter so actions can be taken in positive flocks.

**Table 1:** Sampling scheme in the surveillance programme for Salmonella of Gallus gallus, turkey, duck, geese and guinea fowls in breeder flocks and flocks in production. All samples are collected in the holding.

Production	Sampling time	Sample material	Sampling by*				
Breeder flocks							
Rearing flocks	Day old	5 transport crates from one delivery: Crate liners (>1m² in total) or Swab samples (>1m² in total) analysed as one pooled sample.	F				
	4 weeks old	2 pairs of boot swabs analysed as one pooled sample.	F				
	2 weeks before being moved	2 pairs of boot swabs analysed as one pooled sample.	O: Once a year per holding F: Remaining samples				
Adult flocks	Every 2 <sup>nd</sup> week	1 pair of boot swabs and 1 specimen of dust (cloth). Analysed as two separate samples. [2 x 150 g faeces analysed separately, if birds kept in cages].	3 x O: 0-4 weeks after moving, 8-0 weeks before slaughter, once in between F: Remaining samples				
Production flocks							
Pullets	Day old	5 transport crates: Crate liners (>1m² in total) or Swab samples (>1m² in total) analysed as one pooled sample.	F				
	2 weeks before being moved	2 pairs of boot swabs analysed as one pooled sample. Cage birds: Faecal samples (150 g)	O: Once a year in each holding F: Remaining samples				
Layers	Every 15 <sup>th</sup> week	2 pairs of boot swabs analysed as one pooled Sample. Cage birds: Faecal samples (2x150 g). F: Remaining sam					
Slaughter flocks	10 - 19 days before slaughter	1 pair of boot swabs and 1 specimen of dust (cloth) analysed as one pooled sample.	O: Once a year per holding F: Remaining samples				

<sup>\*</sup>O = Official personnel (Norwegian Food Safety Authority), F = Farmer.

#### Swine

In Norway, there were 78 elite and multiplier breeding swine herds at the start of 2021. More than 95% of marketed breeding animals are purchased from these herds. All elite and multiplier breeding herds are surveyed annually at herd level (7). Pooled faecal samples are collected from all pens (up to a maximum of 20) containing piglets aged two to six months. If there are less than three pens of piglets at this stage, additional individual faecal samples are collected from all sows (up to a maximum of 59).

The pig population is surveyed by sampling a representative proportion of all pigs slaughtered in Norway. Lymph node samples from 3,000 swine (both sows and slaughter pigs) should be collected at slaughter. The estimated sample size for each slaughterhouse ranged from 1 to 555 and is based upon the number of onsite slaughtered animals in relation to the national total. The sampling is distributed evenly throughout the year (7).

#### Cattle

The surveillance is based on sampling a representative proportion of all cattle slaughtered in Norway. A total of 3,000 lymph node samples from cattle should be collected at slaughter. The estimated sample size for each slaughterhouse ranged from 1 to 655 and is based upon

the number of onsite slaughtered animals in relation to the national total. The sampling is distributed evenly throughout the year (7).

## All animal species - clinical cases

Animals with clinical symptoms consistent with salmonellosis should be sampled for bacteriological diagnosis. In addition, all sanitary slaughtered animals are tested for the presence of *Salmonella*. Data from these two categories of samples are not included in this report.

## Sampling scheme for fresh meat

## Swab samples from carcasses

The testing of slaughtered pigs and cattle for *Salmonella* is done by swabbing carcass surfaces. For each animal species, 3,000 swab samples should be collected at slaughter. The number of swab samples of cattle and swine from each slaughterhouse equals the number of lymph node samples. The sampling is distributed evenly throughout the year. The sampling is done near the end of the slaughter line before the carcasses are refrigerated. Approx. 1,400 cm<sup>2</sup> of each carcass is swabbed (8).

## Food products

The surveillance programme for cutting plants and cold stores is based on samples of crushed red meat taken from the equipment or from trimmings. Each sample consists of 25 g. Each production line is sampled separately (but analysed as one pooled sample). The sampling should be performed randomly during operation. The number of samples taken in cutting plants and cold stores is given by the production capacity of the plant, and ranges from one sample per week to two per year (8). Pre-packed fresh meat intended for cold stores does not have to be examined if they come from cutting plants that are included in the programme.

## Laboratory methods

### Faecal samples (including boot swabs)

Testing for the presence of *Salmonella* was carried out using VIDAS®SPT, which is an automated qualitative test for the detection of *Salmonella* in animal faecal- and environmental samples from the primary production stage and based on a novel recombinant phage protein-based technology.

### Lymph nodes, carcass swabs and crushed meat samples

All lymph nodes from one animal are divided into two equal parts. One-half is used for testing and the other half is stored at 4°C until the results of the bacteriological examination are ready. The lymph nodes from at most five animals are pooled and homogenized before bacteriological examination. Swab samples are pooled in groups of five before testing. If a pooled sample is confirmed positive for *Salmonella*, the individual samples are examined separately. The samples are analysed using real-time PCR.

#### All samples

A sample is considered positive when *Salmonella* is detected by the specified method and verified by the National Reference Laboratory (Norwegian Veterinary Institute).

# Results

## Live animals

## **Poultry**

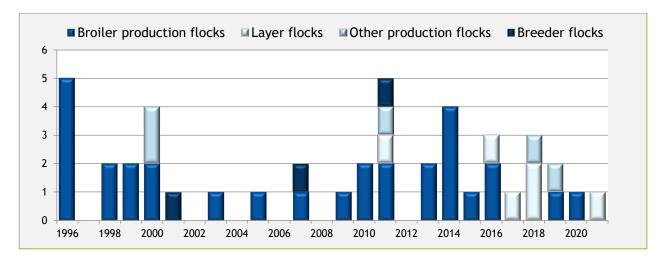
Altogether 9,121 faecal samples (boot swabs) with or without specimen of dust (cloths) from 1,334 different holdings were examined (Table 2). One layer flock was positive for *Salmonella*, giving an estimated *Salmonella* prevalence of 0.1% (95% confidence interval (CI): 0.003% - 0.6%) in egg production flocks. Figure 1 shows the occurrence of *Salmonella* in poultry flocks from the implementation of the programme in 1996.

Table 2: Number of samples from poultry examined in the Salmonella surveillance programme in 2021.

Type of production	No. of holdings	No. of flocks	No. of samples	No. of positive**	Salmonella serovar		
Grandparents							
Layers	2	3	35	0			
Parents							
Layers	7	21	87	0			
Broilers	87	206	1,562	0			
Turkey	5	15	122	0			
Ducks and geese	5	10	79	0			
Total breeders	106	255	1,885	0			
Egg production							
Pullets	14	138	198	0			
Layers	595	910	1,904	1	S. ent. subsp. diarizonae 61:k:1,5,7		
Meat production							
Broilers	551	4,674*	4,674	0			
Turkey	46	335*	335	0			
Ducks and geese	10	125*	125				
Total non breeders	1,228	6,181	7,235	1			
Total	1,334	6,436	9,121	1			

<sup>\*</sup> Number of slaughter batches

<sup>\*\*</sup> Number of positive flocks



**Figure 1:** Number of positive poultry flocks found in the Salmonella surveillance programme since the start in 1996.

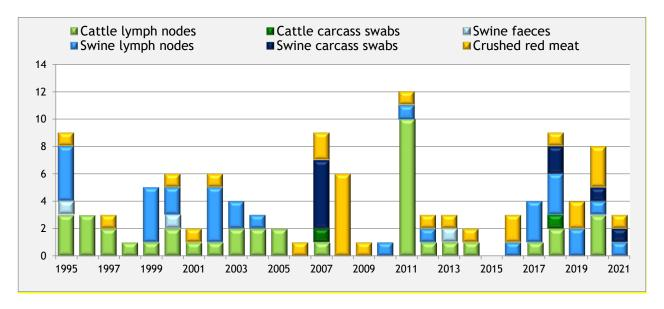
#### Swine

Altogether 1,355 faecal samples from 72 elite and multiplier breeding herds (including Al centres and testing stations) were examined. *Salmonella* was not detected.

A total of 3,079 lymph node samples from pigs were examined (Table 3). Approximately 46% of the samples were taken from sows and the remaining from slaughter pigs. One sample from slaughter pigs was positive for *Salmonella* giving an estimated *Salmonella* prevalence of 0.03% (95% CI: 0.001% - 0.18%) at the individual carcass level. Figure 2 shows the occurrence of *Salmonella* in samples from swine since the start of the programme.

### Cattle

A total of 3,327 lymph node samples from cattle were examined (Table 3). Salmonella was not detected. Figure 2 shows the occurrence of Salmonella in samples from cattle since the start of the programme.



**Figure 2:** Number of positive faeces samples, lymph nodes, carcass swabs and crushed meat samples from cattle and swine found in the Salmonella surveillance programme since the start in 1995.

## Fresh meat

Swab samples from cattle and swine carcasses

A total of 6,005 swab samples were examined (Table 3). One sample was positive for *Salmonella* giving an estimated *Salmonella* prevalence of 0.02% (95% CI: 0.0004% - 0.09%) at sample level.

## Cutting plants for fresh meat

A total of 3,145 samples of crushed meat were examined (Table 3). One sample from imported swine meat was positive for *Salmonella* giving an estimated *Salmonella* prevalence of 0.03% (95% CI: 0.001% - 0.18%) at sample level.

Figure 2 shows the occurrence of *Salmonella* in swab samples and samples from crushed meat since the start of the programme.

**Table 3:** Number of individual lymph nodes, carcass swabs and crushed meat samples examined in the Salmonella surveillance programme in 2021.

Species	No. of samples examined	No. of positive samples	Salmonella serovar				
Lymph node samples							
Sows	1,422	0					
Slaughter pigs	1,657	1	S. Typhimurium				
Cattle	3,327	0					
Swab samples from carcass							
Sows	1,273	0					
Slaughter pigs	1,560	1	S. ent. subsp. diarizonae 61:k:1,5,7				
Cattle	3,172	0					
Crushed meat samples	3,145	1	S. Typhimurium monophasic (4,[5],12:i:-)*				

<sup>\*</sup> isolated from imported swine meat

## **Discussion**

The Norwegian food-producing animals are very rarely infected with Salmonella.

Data from outbreaks of salmonellosis in humans indicate that a great variety of foods can be implicated. When infection is contracted in Norway, imported foods are more often implicated than foods produced in Norway.

In 2002, it was shown that two clones of S. Typhimurium in the wild fauna (wild birds and hedgehogs) represented a risk for human infection (9). Such wild animal reservoirs may also be considered a risk for farm animals, and S. Typhimurium is isolated most frequently from swine and cattle. However, the prevalence of S. Typhimurium is low, and it may be assumed that farm animal populations have been and still are quite well protected from these reservoirs.


Lymph node samples from one slaughter pig herd tested positive for S. Typhimurium in 2021. The herd was followed up by sampling of faeces from different animal species, feed and the environment in the farm, and all samples were negative.

The number of swab and lymph node samples examined from swine and cattle should be at least 3,000 per year. The required sample size was reached for all populations except swab samples from sows in 2021, but the programme still documented a very low *Salmonella* prevalence in the examined populations.

The results from the *Salmonella* surveillance programmes in 2021 are in agreement with previous years that the Norwegian cattle, swine and poultry populations are only sporadically infected with *Salmonella*. The estimated prevalence has been below 0.5% in the examined populations for all years the surveillance programmes have run.

## References

- 1. Jørgensen H, Hauge K, Lange H, Lyngstad TM, Heier BT: The Norwegian Zoonoses Report 2020. Veterinærinstituttet, 2021. <a href="https://www.vetinst.no/rapporter-og-publikasjoner/rapporter/2021/the-norwegian-zoonoses-report-2020">https://www.vetinst.no/rapporter-og-publikasjoner/rapporter/2021/the-norwegian-zoonoses-report-2020</a>
- 2. Anonymous. The Norwegian *Salmonella* surveillance and control programmes for live animals, eggs and meat. Oslo: Veterinary and Food Department, Norwegian Ministry of Agriculture; 1998.
- 3. Anonymous. The Swedish *Salmonella* control programmes for live animals, eggs and meat. National Veterinary Institute, Swedish Board of Agriculture, National Food Administration; 1995.
- 4. Anonymous. The Finnish Salmonella control programmes for live animals, eggs and meat. Veterinary and Food Department, Finnish Ministry of Agriculture and Forestry; 1994.
- 5. EFTA Surveillance Authority: Decision No. 68/95/COL of 19.06.1995.
- 6. Forskrift om kontroll med Salmonella i fjørfe, fjørfefôr, fjørfekjøtt og egg av 8.6.2007 nr. 603. http://lovdata.no/dokument/SF/forskrift/2007-06-08-603
- 7. Forskrift om overvåking av og kontroll med forekomsten av *Salmonella* hos levende storfe og svin av 31.01. 1995 nr. 107. <a href="http://lovdata.no/dokument/SF/forskrift/1995-01-31-107">http://lovdata.no/dokument/SF/forskrift/1995-01-31-107</a>
- 8. Forskrift om overvåking av og kontroll med forekomst av Salmonella i ferskt kjøtt av 10.4.1995 nr. http://lovdata.no/dokument/SF/forskrift/1995-04-10-368
- 9. Heir E, Lindstedt B A, Nygard I, Vardund T, Hasseltvedt V, Kapperud G. Molecular epidemiology of *Salmonella* Typhimurium isolates from human sporadic and outbreak cases. Epidemiology and infection 2002; 128: 373-82. https://dx.doi.org/10.1017/S0950268802007045



Scientifically ambitious, forward-looking and collaborative- for one health!



Ås Trondheim Sandnes Bergen Harstad Tromsø