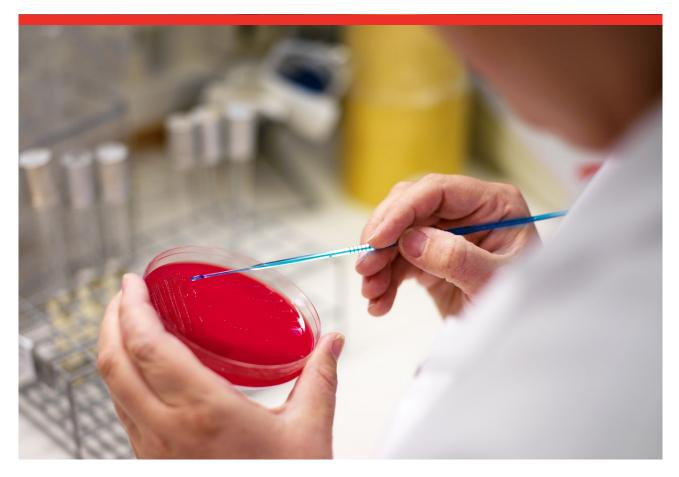
The surveillance programmes for *Salmonella* in live animals, eggs and meat in Norway 2016







The surveillance programmes for *Salmonella* in live animals, eggs and meat in Norway 2016

Content

Summary	3
ntroduction	3
Aims	3
Materials and methods	3
Sampling scheme for live animals	4
Sampling scheme for fresh meat	5
Laboratory methods	
Results	6
Live animals	6
Fresh meat	8
Discussion	8
References	8

Authors Berit Tafjord Heier, Attila Tarpei, Siri Kalberg, Bjarne Bergsjø

ISSN 1894-5678

© Norwegian Veterinary Institute 2017

Design Cover: Reine Linjer Photo front page: Processed from an original by Eivind Røhne/Beyond the Ice

Summary

The Salmonella surveillance programme in 2016, documents that the Norwegian population of cattle, swine and poultry are only sporadically infected. The estimated prevalence is below 0.1% in all examined populations.

Introduction

The occurrence of *Salmonella* in Norwegian production animals and animal products is very low compared to most other countries, and has been so during the last decades.

The recorded incidence of human salmonellosis has increased in Norway during the last three decades. However, the overall situation seems to have been stable the last years. For the majority of salmonellosis cases (approximately 75-80%), the patients have acquired the disease abroad (1).

As it is very important to maintain this favourable situation in Norway, the Norwegian *Salmonella* surveillance programmes (2) were established in 1995, and launched simultaneously with comparable programmes in Sweden and Finland (3, 4). These programmes are approved by the EU Commission (5), allowing Norway to require additional guarantees regarding *Salmonella* when importing live animals, feed and food products of animal origin from the European Union.

The surveillance covers live animals (pigs, poultry and cattle) and fresh meat (pigs and cattle). Any *Salmonella* isolated in the programme irrespectively of serovar, is notifiable to the Norwegian Food Safety Authority which maintains overall responsibility. When *Salmonella* is isolated, action is taken to eliminate the infection, prevent transmission, and prevent contamination of food products. The Norwegian Veterinary Institute coordinates the surveillance programmes, examines the faecal samples and publishes the results in monthly and annual reports. Private laboratories perform the examination of samples collected at slaughterhouses and cold stores.

Aims

The aims of the programme are to ensure that Norwegian food-producing animals and food products of animal origin are virtually free from *Salmonella*, to provide reliable documentation of the prevalence of *Salmonella* in the livestock populations and their products, and to prevent an increased occurrence of *Salmonella* in Norway.

Materials and methods

The *Salmonella* surveillance programme for live animals includes examination of faecal samples (including boot swabs) from swine and poultry, and lymph node samples from cattle and swine (at least five ileo-caecal lymph nodes from each animal) and dust samples from pullets and rearing flocks.

The *Salmonella* surveillance programme for fresh meat includes examination of swab samples from cattle and swine carcasses, and samples of minced red meat from slaughterhouses and cold stores.

The number of samples requested in the different parts of the programme is estimated to be sufficient to detect at least one *Salmonella*-positive sample if the prevalence in the population is at least 0.1%, with a confidence level of 95%, assuming a 100% sensitive test.

Sampling scheme for live animals

Poultry

The present Salmonella programme has been established pursuant to Article 5 of regulation (EC) 2160/2003 of the European Parliament and of the Council of 17 November 2003 on the control of Salmonella and other specified food-borne zoonotic agents (6).

All breeder flocks and commercial production flocks are included in the surveillance programme. All breeder flocks are certified and the sampling is in accordance with Table 1. All layer flocks are sampled twice during the rearing period and every 15 weeks during the egg laying period (Table 1), whilst broiler flocks and flocks of turkeys, ducks and geese other than breeders are sampled one to three weeks before slaughter (Table 1). Result of the testing must be ready before slaughter so actions can be taken for positive flocks.

Table 1. Sampling scheme in the surveillance programme for *Salmonella* of *Gallus gallus*, turkey, duck and geese in breeder flocks and flocks in production. All samples are collected in the holding.

Production	Sampling time	Sample material	Sampling by*				
Breeder flocks							
Rearing flocks	Day old	5 transport crates from one delivery: Crate liners (>1m ² in total) or Swab samples (>1m ² in total) analysed as one pooled sample.	F				
	4 weeks old	2 pairs of boot swabs analysed as one pooled sample.	F				
	2 weeks before being moved	2 pairs of boot swabs analysed as one pooled sample.	O: Once a year per holding F: Remaining samples				
Adult flocks	Every 2 nd week	1 pair of boot swabs and 1 specimen of dust (cloth). Analysed as two separate samples. [2 x 150 g faeces analysed separately, if birds kept in cages].	3 x O: 0-4 weeks after moving, 8-0 weeks before slaughter, once in between F: Remaining samples				
Production	flocks						
Pullets	Day old	5 transport crates: Crate liners (>1m ² in total) or Swab samples (>1m ² in total). Analysed as one pooled sample.	F				
	2 weeks before being moved	2 pairs of boot swabs analysed as one pooled sample. Cage birds: Faecal samples (150 g)	O: Once a year in each holding F: Remaining samples				
Layers	Every 15 th weeks	2 pairs of boot swabs analysed as one pooled sample. Cage birds: Faecal samples (2x150 g).	O: One of the samples F: Remaining samples				
Slaughter flocks	10 - 19 days before slaughter	1 pair of boot swabs and 1 specimen of dust (cloth) analysed as one pooled sample.	O: Once a year per holding F: Remaining samples				

*O = Official personnel (Norwegian Food Safety Authority), F = Farmer.

Swine

In Norway there were 89 elite and multiplier breeding swine herds at the start of 2016. More than 95% of marketed breeding animals are purchased from these herds. All elite and multiplier breeding herds are surveyed annually at herd level (7). Pooled faecal samples are collected from all pens (up to a maximum of 20) containing piglets aged two to six months. If there are less than three pens of piglets at this stage, additional individual faecal samples are collected from all sows (up to a maximum of 59).

The pig population is surveyed by sampling a representative proportion of all pigs slaughtered in Norway. Lymph node samples from a total of 3,000 swine (both sows and slaughter pigs) should be collected at

slaughter. The estimated sample size for each slaughterhouse ranged from 1 to 516 and is based upon the number of onsite slaughtered animals in relation to the national total. The sampling is distributed evenly throughout the year (7).

Cattle

The surveillance is based on sampling a representative proportion of all cattle slaughtered in Norway. A total of 3,000 lymph node samples from cattle should be collected at slaughter. The estimated sample size for each slaughterhouse ranged from 1 to 658 and is based upon the number of onsite slaughtered animals in relation to the national total. The sampling is distributed evenly throughout the year (7).

All animal species - clinical cases

Animals with clinical symptoms consistent with salmonellosis should be sampled for bacteriological diagnosis. In addition, all sanitary slaughtered animals are tested for the presence of Salmonella. Data from these two categories of samples are not included in this report.

Sampling scheme for fresh meat

Swab samples from carcasses

The testing of slaughtered pigs and cattle for *Salmonella* is done by swabbing carcass surfaces. For each animal species, a total of 3,000 swab samples should be collected at slaughter. For each slaughter-house, the estimated sample sizes ranged from 1 to 658 and from 1 to 516 for cattle and swine, respectively. The number of swab samples of cattle and swine from each slaughterhouse equals the number of lymph node samples. The sampling is distributed evenly throughout the year. The sampling is done near the end of the slaughter line before the carcasses are refrigerated. Approx. 1,400 cm² of each carcass is swabbed (8).

Food products

The surveillance programme for cutting plants and cold stores are based upon samples of crushed red meat taken from the equipment or from trimmings. Each sample consists of 25 g. Each production line is sampled separately (but analysed as one pooled sample). The sampling should be performed randomly during operation. The number of samples taken in cutting plants and cold stores is given by the production capacity of the plant, and ranges from one sample per week to two per year (8). Pre-packed fresh meat intended for cold stores does not have to be examined if they come from cutting plants that are included in the programme. However, freshly packed or repacked meat should be sampled.

Laboratory methods

Lymph nodes and carcass swabs

All lymph nodes from one animal are divided into two equal parts. One half is used for testing and the other half is stored at 4°C until the results of the bacteriological examination are ready. The lymph nodes from at most five animals are pooled and homogenized before bacteriological examination. Swab samples are pooled in groups of five before testing. If a pooled sample is confirmed positive for *Salmonella*, the individual samples are examined separately. Microbiological examination of the samples should be carried out according to the Nordic Committee on Food Analysis method No. 71, but slightly amended to make the method applicable to the various kinds of materials.

Faecal samples (including boot swabs)

Testing for the presence of *Salmonella* is carried out using ISO 6579:2002/Amd.1:2007(E): Annex D: Detection of *Salmonella* spp. in animal faeces and in environmental samples from the primary production stage.

All samples

A sample is considered positive for *Salmonella* when *Salmonella* is detected by specified method and verified by the National Reference Laboratory (Norwegian Veterinary Institute).

Results

Live animals

Poultry

A total of 9 113 samples were received for examination and out of these 120 samples were rejected for examination. Altogether 8 993 faecal samples and boot swabs from 1 438 different holdings were examined (Table 2). Two broiler flocks and one layer flock were positive for *Salmonella*, giving an estimated *Salmonella* prevalence of 0.05% (95% confidence interval: 0.01% - 0.15%) at the flock level. Figure 1 shows the occurrence of *Salmonella* in poultry flocks from the implementation of the programme in 1996.

Table 2. Number of samples from poultry examined in the Salmonella surveillance programme in 2016.

Breeder flocks	No. of holdings	No. of flocks	No. of samples	No. of positive*	Salmonella serovar		
Grandparent flocks							
Layers	2	3	45	0			
Parent flocks							
Layers	11	13	166	0			
Broilers	109	147	1 551	0			
Turkey, geese and duck	9	19	183	0			
Total breeders	131	182	1 945	0			
Production flocks							
Pullets	14	117	186	0			
Layers	550	845	1 817	1	S. Typhimurium		
Broilers	669	4 547	4 547	2	S. Bareilly, S. Typhimurium		
Turkey, geese and duck	74	306	498	0			
Total non breeders	1 307	5 815	7 048	3			
Total	1 438	5 997	8 993	3			

* Number of positive flocks

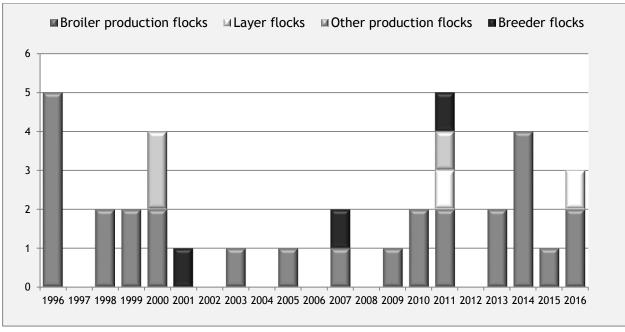


Figure 1. Number of positive flocks found in the *Salmonella* surveillance programme for poultry since the implementation in 1996.

Surveillance programmes in Norway - Salmonella - Annual Report 2016

Swine

A total of 1 764 faecal samples were received for examination and out of these 80 samples were rejected for examination. Altogether 1 684 faecal samples from 89 elite and multiplier breeding herds (including AI centres and testing stations) were examined. *Salmonella* was not detected.

A total of 3 262 lymph node samples from slaughtered pigs were examined (Table 3). Approximately 45% of the samples were taken from sows and the remaining from slaughter pigs. One sample was positive for *Salmonella* (S. Typhimurium) giving an estimated *Salmonella* prevalence of 0.03% (95% confidence interval: 0.01% - 0.17%) at the individual carcass level. Figure 2 shows the occurrence of Salmonella in samples from swine since the start of the programme.

Cattle

A total of 3 137 lymph node samples from cattle were examined (Table 3). *Salmonella* was not detected. Figure 2 shows the occurrence of Salmonella in samples from cattle since 1995.

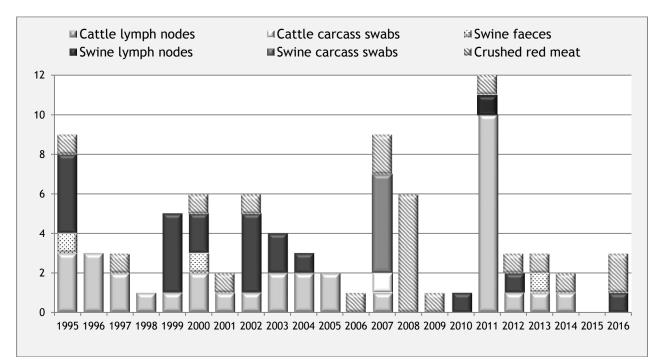


Figure 2. Number of positive faeces samples, lymph nodes, carcass swabs and crushed meat samples found in the *Salmonella* surveillance programme since the start in 1995.

Table 3. Number of individual lymph nodes, carcass swabs and crushed meat samples examined in the Salmonellasurveillance programme in 2016.

Species	No. of samples examined	No. of positive samples	Salmonella serovar				
Lymph node samples							
Sows	1 456	0					
Slaughter pigs	1 806	1	S. Typhimurium				
Cattle	3 137	0					
Swab samples from carcasses							
Sows	1 469	0					
Slaughter pigs	1 755	0					
Cattle	3 012	0					
Crushed meat samples	3 011	2	S. enterica diarizonae				

Fresh meat

Swab samples from cattle and swine carcasses

A total of 6 236 swab samples were examined (Table 3). Salmonella was not detected.

Cutting plants and cold-stores for fresh meat

A total of 3 011 samples of crushed meat were examined (Table 3). Two samples were positive for *Salmonella* (S. enterica diarizonae) giving an estimated *Salmonella* prevalence of 0.07% (95% confidence interval: 0.01% - 0.24%) at the sample level. Figure 2 shows the occurrence of Salmonella in samples from crushed meat since the start of the programme.

Discussion

The results from the *Salmonella* surveillance programmes in 2016 are in agreement with previous years that the Norwegian cattle, swine and poultry populations are only sporadically infected with *Salmonella*.

The estimated prevalence is below 0.5% in the examined populations for any of the years the surveillance programmes have run. S. Typhimurium is isolated most frequently from swine and cattle. Two broiler production flocks and one small layer flock tested positive in the programme for live animals in 2016.

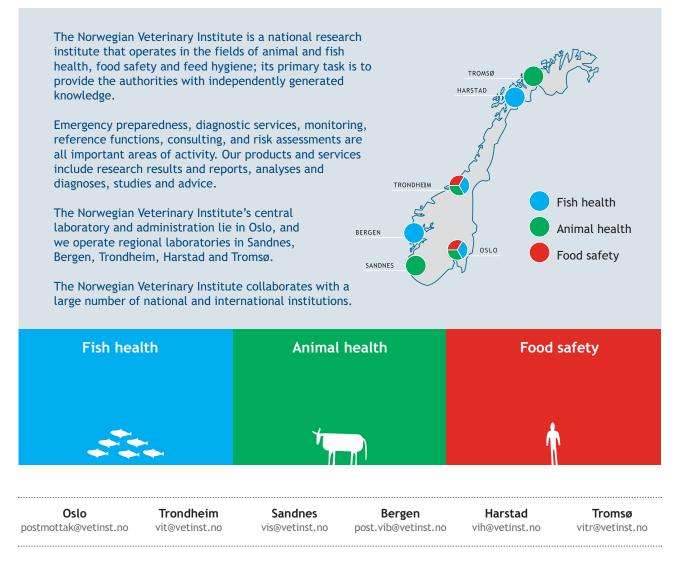
Between 20% and 25% of the recorded human cases of salmonellosis are domestic in origin showing that domestic food products of animal origin represent a minor risk with regard to *Salmonella* infection in humans. In 2002 it was shown that two clones of *S*. Typhimurium in the wild fauna (wild birds and hedgehogs) represented a risk for human infection (9). Such wild animal reservoirs may also be considered a risk for farm animals. The prevalence of *S*. Typhimurium is still low, it may be assumed that farm animal populations have been and still are quite well protected from these reservoirs.

The number of swab and lymph node samples examined from swine and cattle should be at least 3 000 per year. The required sample size was reached for both the population of cattle and swine, and the programme documented a very low *Salmonella* prevalence in the examined populations.

References

- 1. Heier BT, Lange H, Hauge K, Hofshagen M: Zoonoserapporten 2015. Veterinærinstituttet, 2016. http://www.vetinst.no/rapporter-og-publikasjoner/rapporter/2016/zoonoserapporten-2015
- 2. Anonymous. The Norwegian Salmonella surveillance and control programmes for live animals, eggs and meat. Oslo: Veterinary and Food Department, Norwegian Ministry of Agriculture; 1998.
- 3. Anonymous. The Swedish Salmonella control programmes for live animals, eggs and meat. National Veterinary Institute, Swedish Board of Agriculture, National Food Administration; 1995.
- 4. Anonymous. The Finnish Salmonella control programmes for live animals, eggs and meat. Veterinary and Food Department, Finnish Ministry of Agriculture and Forestry; 1994.
- 5. EFTA Surveillance Authority: Decision No. 68/95/COL of 19.06.1995.
- 6. Forskrift om kontroll med Salmonella i fjørfe, fjørfefôr, fjørfekjøtt og egg av 8.6.2007 nr. 603. http://lovdata.no/dokument/SF/forskrift/2007-06-08-603
- 7. Forskrift om overvåking av og kontroll med forekomsten av Salmonella hos levende storfe og svin av 31.01. 1995 nr. 107. http://lovdata.no/dokument/SF/forskrift/1995-01-31-107
- 8. Forskrift om overvåking av og kontroll med forekomst av Salmonella i ferskt kjøtt av 10.4.1995 nr. http://lovdata.no/dokument/SF/forskrift/1995-04-10-368
- Heir E, Lindstedt B A, Nygard I, Vardund T, Hasseltvedt V, Kapperud G. Molecular epidemiology of Salmonella Typhimurium isolates from human sporadic and outbreak cases. Epidemiology and infection 2002; 128: 373-82. http://www.ncbi.nlm.nih.gov/pmc/articles/PMC2869832/pdf/12113480.pdf

Scientifically ambitious, forward-looking and cooperatively oriented - for integrated health



www.vetinst.no

