AGD situation in southwestern part of Norway

Gill health initiative in Oslo, 21-23.05.2014

David Persson

Veterinarian

FoMAS – Fiskehelse og Miljø AS



FoMAS

- Provides fish health services and consulting for companies within the aquaculture industry

- 4 offices in the region
- Head Office in Haugesund
- 10 employees with 8 veterinariens and fish health biologists





AGD-history in Norway

2006 – First case of AGD in Norway.
Published in Journal of Fish Diseases in 2008, T. Steinum et al.

2012 - To farms with gill problems at the end of November.

Farm 1

- S1 (2012)
- 1,2 kg and seatemperature of 9° C
- Loss of appetite in 2 of 6 cages
- Clinical findings: Healthy fish with gill irritation with visible amoebas in microscope.
- Gill score: 1,9 in «non-diseased» cages 2,6 in diseased cages
- Histology: Gill inflammation caused by amoebas
- PCR: Neoparamoeba perurans detected (Ct: 14,4-27,3)

Farm 2

- SO (2011)
- 3,5 kg and seatemperature of 9° C
- Increased mortality during licetreatment (pyrethroids)
- Clinical findings: Healthy fish with gill irritation with visible amoebas in microscope.
- Histology: Proliferation of epithelium with amoebic structures.
- PCR: Neoparamoeba perurans detected (Ct: 21,8-27,1)



AGD-history in Norway

2006 -First case of AGD in Norway. Published in Journal of Fish Diseases in 2008, T. Steinum et al.

2012 -To farms with gill problems at the end of November.

Farm 1

- S1 (2012) -
- 1,2 kg and seatemperature of 9° C -
- Loss of appetite in 2 of 6 cages -
- Clinical findings: Healt visible amoebas in mic Gill score: 1,9 in «non-
- _

2,6 in diseased current

- Histology: Gill inflammation caused by amoebas -
- PCR: Neoparamoeba perurans detected (Ct: 14,4-27,3)

Farm 2

- SO (2011)
- 3,5 kg and seatemperature of 9° C
- Increased mortality during licetreatment (pyrethroids)
 - : Healthy fish with gill irritation with

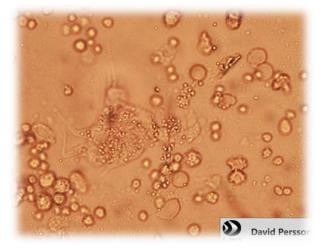
s in microscope.

feration of epithelium with

uniocone scienciales.

- PCR: Neoparamoeba perurans detected (Ct: 21,8-27,1)









Data collected from 16 salmon farms

This project consists of available registrations from 2013 and winter 2014 on the participating salmon farms.

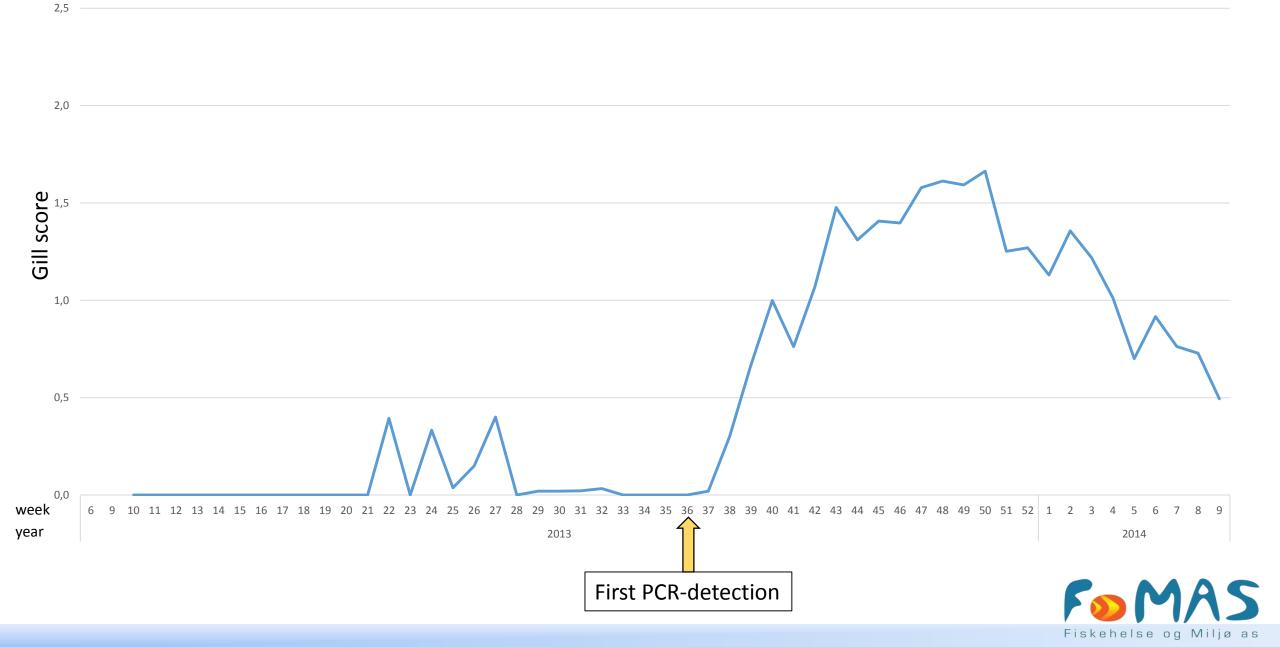
- Gill score
- Results from PCR and histology analyses
- Production parameters (from summer 2013)
- Environmental parameters (from summer 2013)

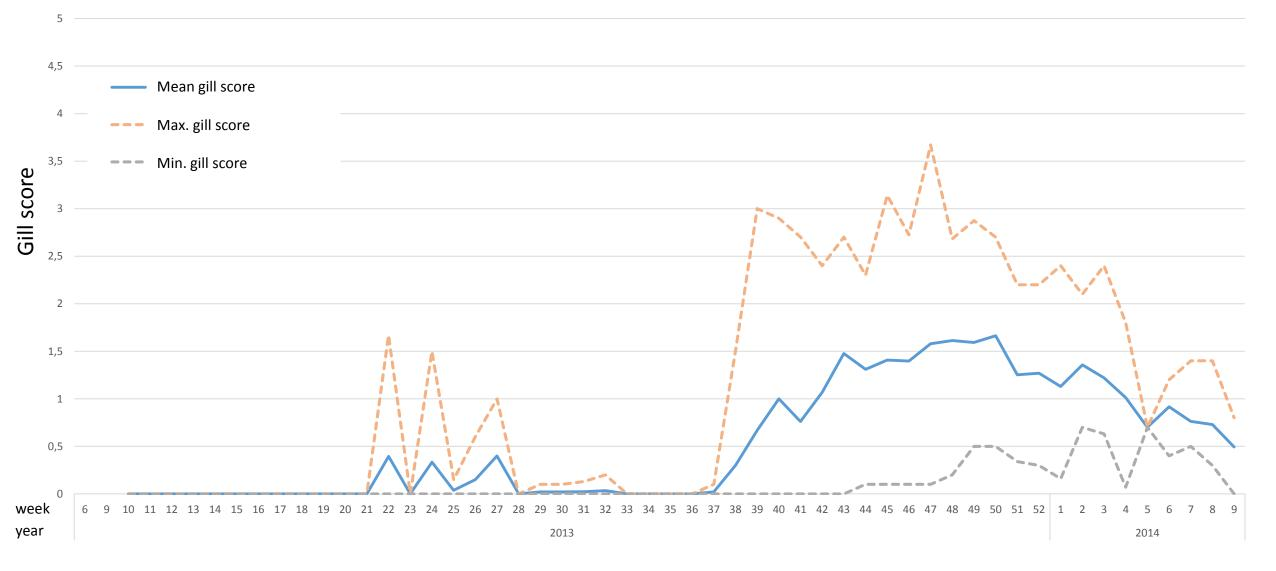


Our objective:

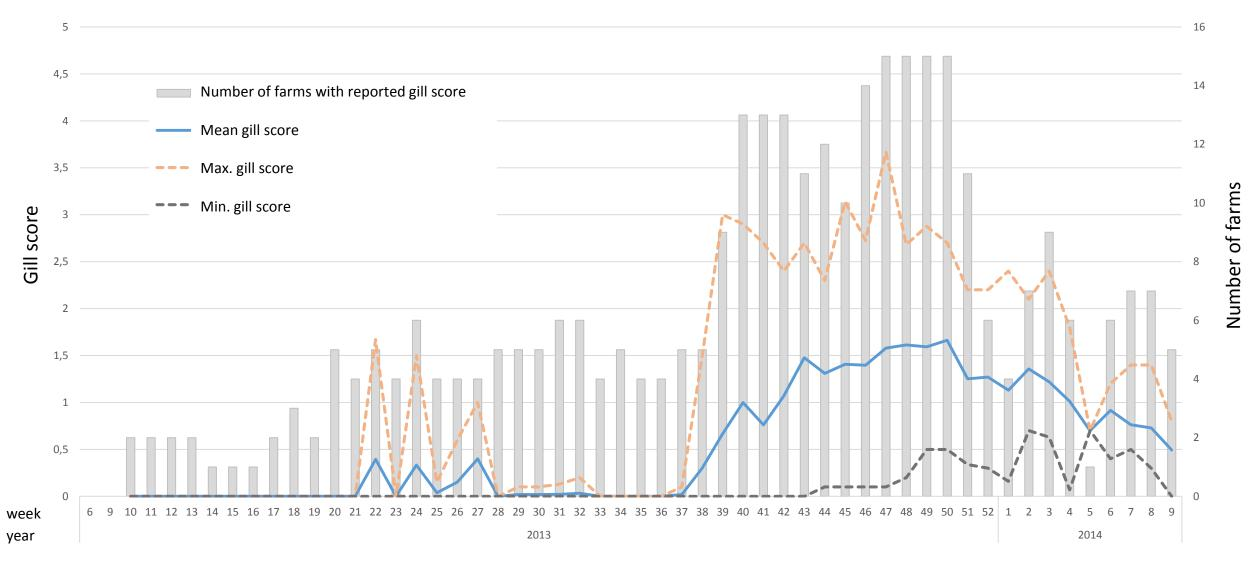
To use the observations from the data collected to improve AGD-strategic work and to pinpoint areas for further research.



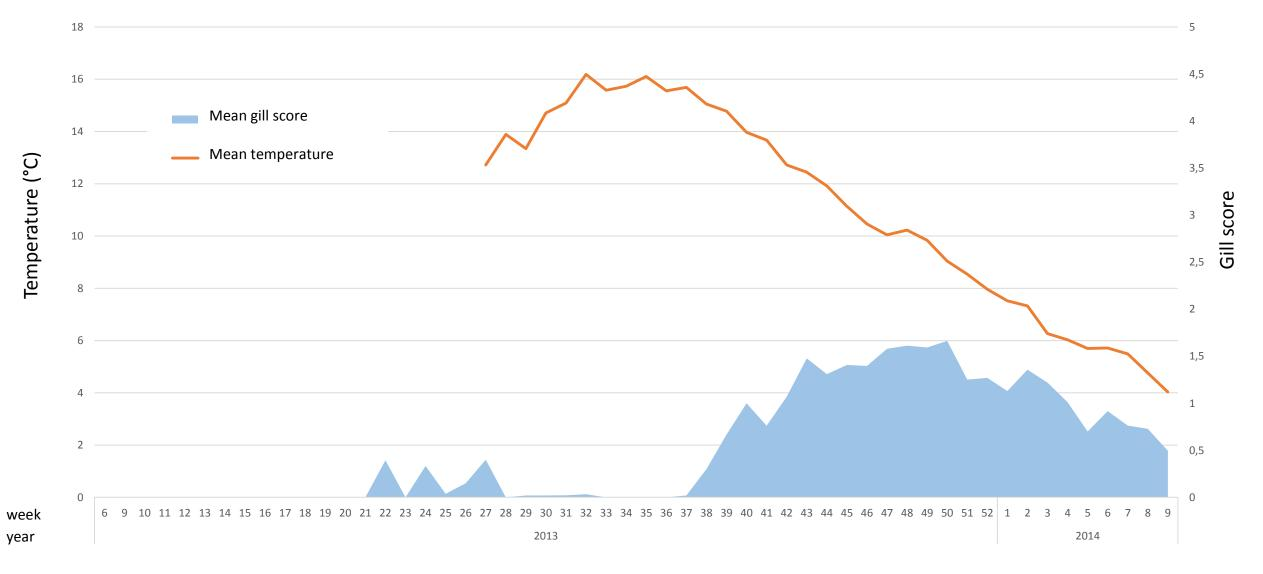














- = Positive PCR
- = First gillscore >0



- = Positive PCR
- = First gillscore >0



- = Positive PCR
- = First gillscore >0



- = Positive PCR
- = First gillscore >0



= Positive PCR



= Positive PCR

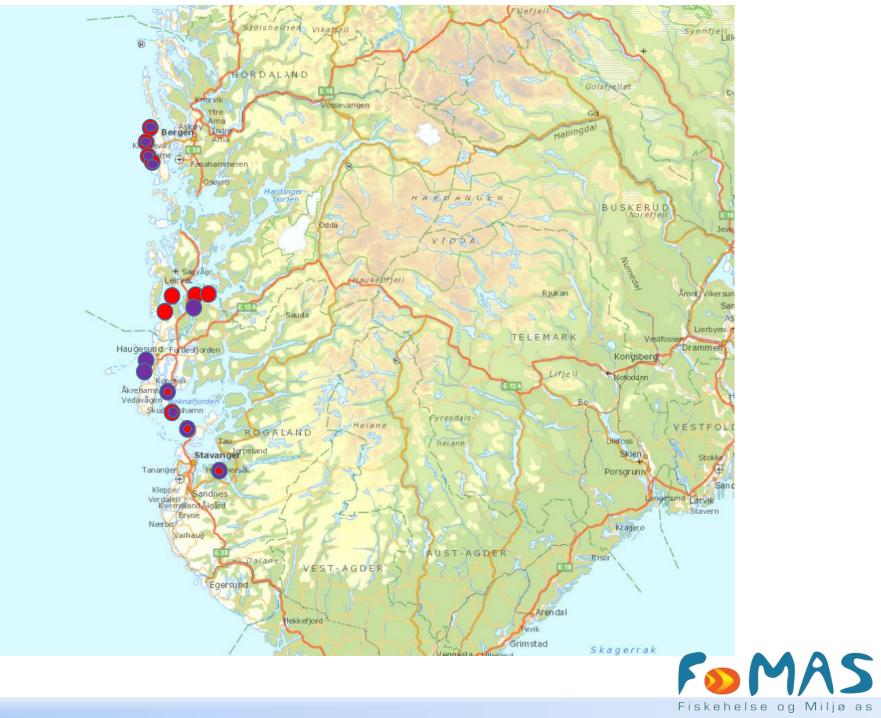


= Positive PCR

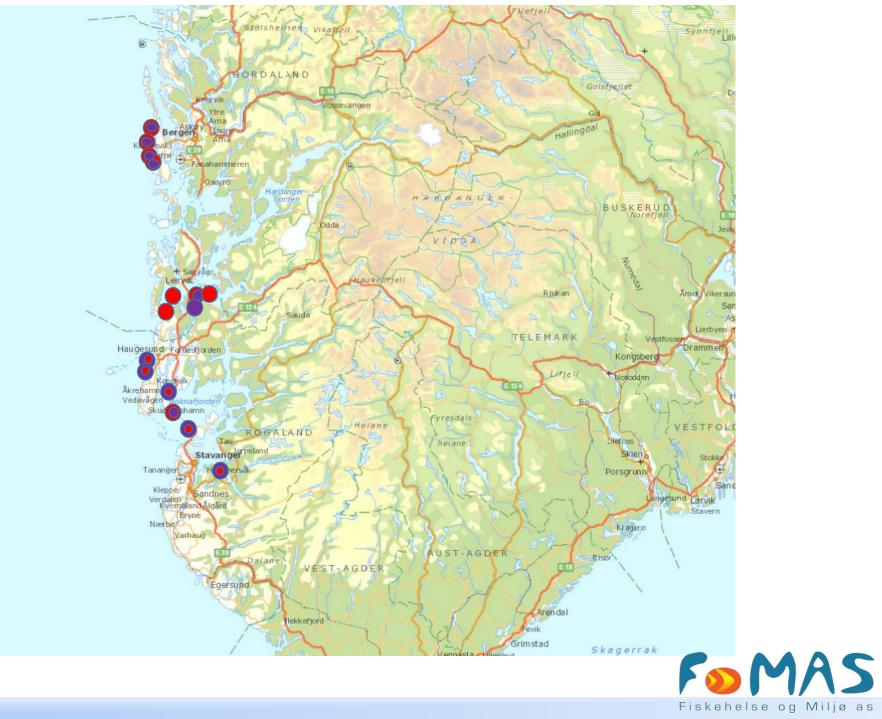




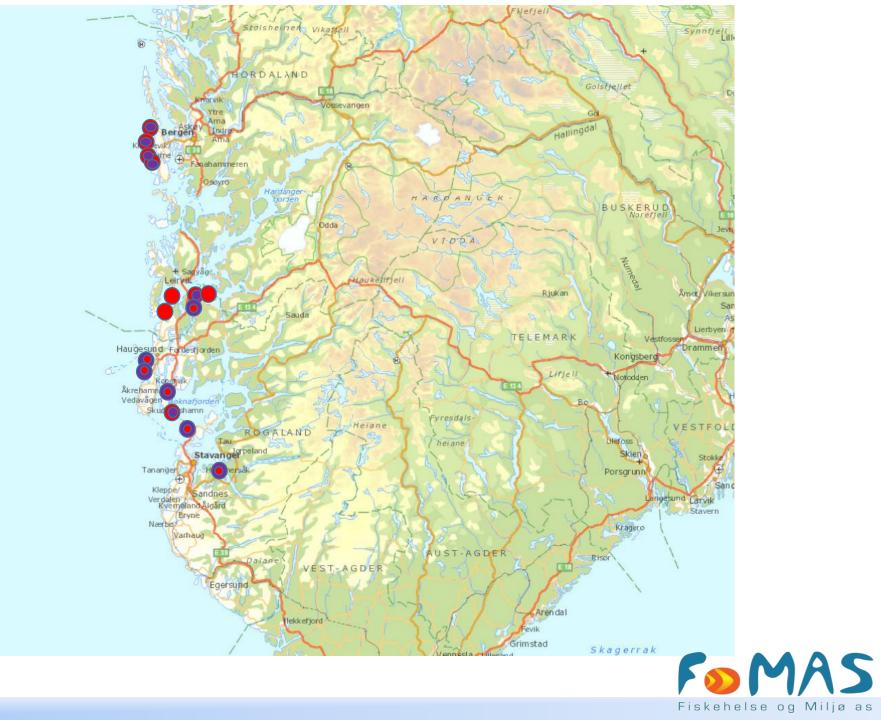
= Positive PCR



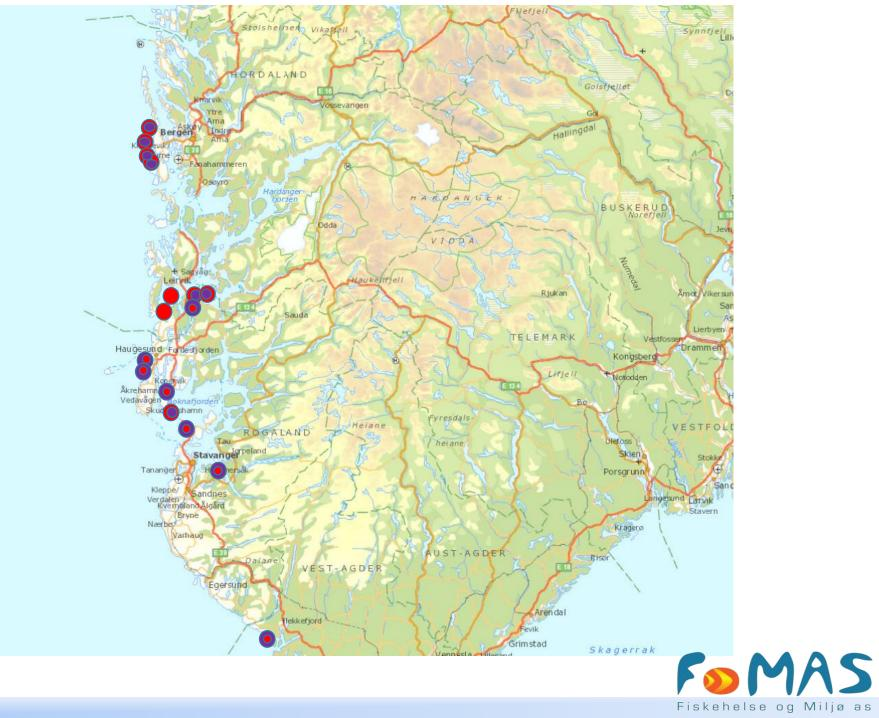
= Positive PCR



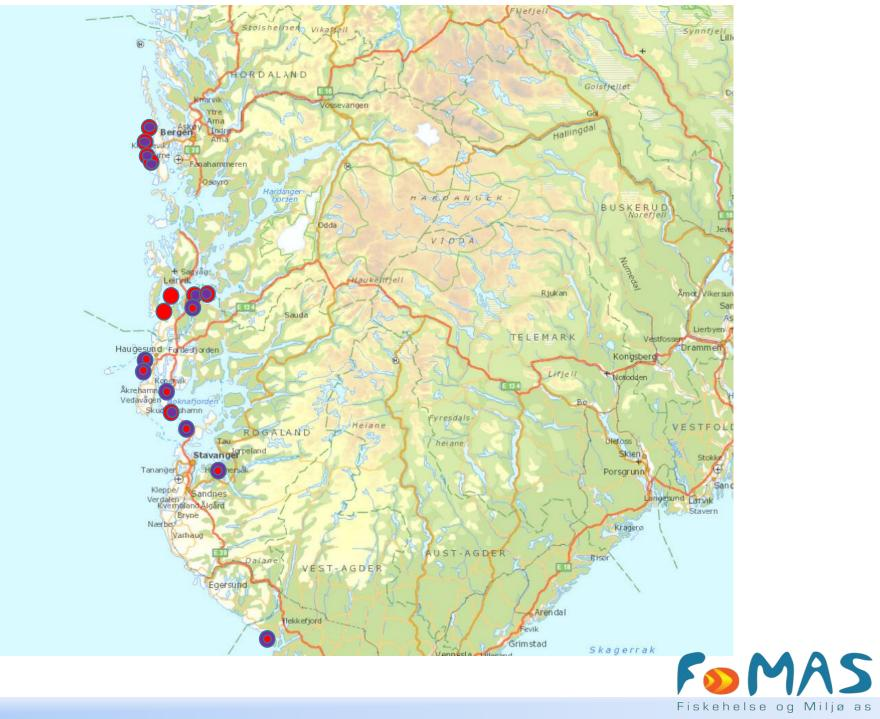
= Positive PCR



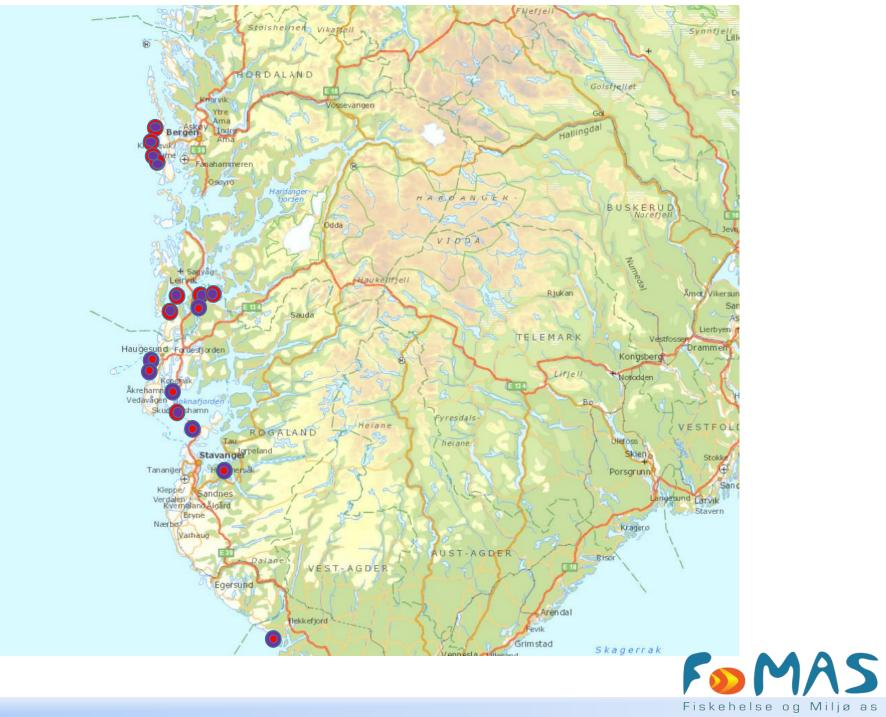
= Positive PCR



= Positive PCR



= Positive PCR



AGD-situation in south-western Norway 2013 Summary

- Gill score observations in May-June, but PCR and histology were negative for AGD
- Problems with «mechanical» gill damages during the summer and early autumn
- First PCR-positive farm for amoebas in week 36 (September)
- First farm with clinical signs (gill score) in week 37
- First treatment (H_2O_2) in week 40
- Within 5 weeks, most farms near the coast was infected
- Around Christmas the gill score started to decline
- Assessed by clinical signs (and histolgy) the problem seems to be multifactorial
- S1 during its first autumn in the sea is overrepresented



2014 ????

