
# The surveillance programme for *Campylobacter* spp. in broiler flocks in Norway 2013

Mona Torp Margrete Vigerust Bjarne Bergsjø Attila Tarpai Merete Hofshagen





# Surveillance programmes for terrestrial and aquatic animals in Norway

Annual report 2013

### Project managers at the Norwegian Veterinary Institute:

Ståle Sviland (Terrestrial animals) Anne-Gerd Gjevre (Aquatic animals) Mona Torp (Food safety)

### **Publisher**

Norwegian Veterinary Institute PO Box 750 Sentrum N-0106 Oslo Norway

Fax: + 47 23 21 60 95 Tel: + 47 23 21 60 00

E-mail: postmottak@vetinst.no

www.vetinst.no

ISSN 1894-5678

#### Title:

The surveillance programme for Campylobacter spp. in broiler flocks in Norway 2013

#### Authors:

Mona Torp, Margrete Vigerust, Bjarne Bergsjø, Attila Tarpai, Merete Hofshagen

Date: 2014-02-20

Front page photo: Colourbox

Any use of the present data should include specific reference to this report.

### Example of citation:

Torp M, Vigerust M, Bergsjø B, Tarpai A, Hofshagen M. The surveillance programme for *Campylobacter spp.* in broiler flocks in Norway 2013. *Surveillance programmes for terrestrial and aquatic animals in Norway. Annual report 2013*. Oslo: Norwegian Veterinary Institute 2014.

© Norwegian Veterinary Institute 2014

## The surveillance programme for *Campylobacter spp*. in broiler flocks in Norway 2013

Mona Torp, Margrete Vigerust, Bjarne Bergsjø, Attila Tarpai, Merete Hofshagen

### Introduction

Campylobacteriosis is currently the most commonly reported bacterial infectious disease in the Norwegian human population. In almost half of the cases, the infection is acquired in Norway. Consumption of poultry meat purchased raw has been identified as a significant risk factor together with drinking undisinfected water, eating at barbecues, occupational exposure to animals, and eating undercooked pork (1).

The action plan regarding *Campylobacter* spp. in Norwegian broilers has been running since spring 2001 (2, 3, 4). The action plan is a joint effort involving several stakeholder groups from "stable-to-table". The Norwegian Zoonosis Centre at the Norwegian Veterinary Institute coordinates the programme, and is responsible for the collection and analyses of data and the communication of results.

The action plan is updated regularly and the details for 2013 together with other information regarding the action plan can be found at <a href="https://www.vetinst.no">www.vetinst.no</a>.

### Aim

The objective is to reduce the human exposure to thermophilic *Campylobacter* spp. through Norwegian broiler meat products.

### Materials and methods

In 2013, all Norwegian broiler flocks that were slaughtered before 51 days of age between 1 May and 31 October were sampled by the owner maximum four days before slaughter. The sample consisted of ten pooled swabs from fresh faecal droppings. The samples were submitted to the Norwegian Veterinary Institute's laboratory in Trondheim, where they were analysed for *Campylobacter* spp. by real-time PCR. The carcasses from the positive flocks were either heat treated or frozen for a minimum of three weeks before being marketed.

In addition, flocks with unknown status at the time of slaughter, were sampled at the slaughter house.

### Results

A total of 2,710 samples taken before slaughter (approximately corresponding to number of flocks, although a few flocks might have been sampled more than once) were analysed from a total of 643 farms. A total of 149 (5.5%) of the samples were positive for *Campylobacter* spp.

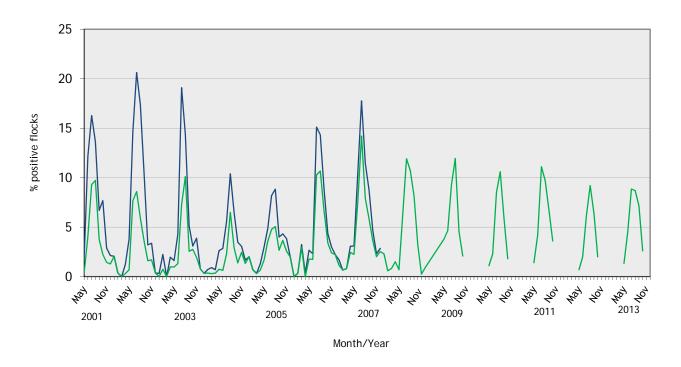
The positive samples originated from 116 (18.0%) of the farms. Five farms had three positive flocks, while 22 farms had two positive flocks. This shows that 4.2 % of the farms contributed with 39.6 % of the positive flocks. Regional differences in the proportions of positive farms are shown in Table 1 and Figure 3.

The proportion of *Campylobacter* positive flocks has varied substantially since the action plan was launched (Figure 1). In Figure 2, the percentage of flocks (in 2008 - 2013 samples) positive for *Campylobacter* spp. at the pre-slaughter sample in May - October is shown.

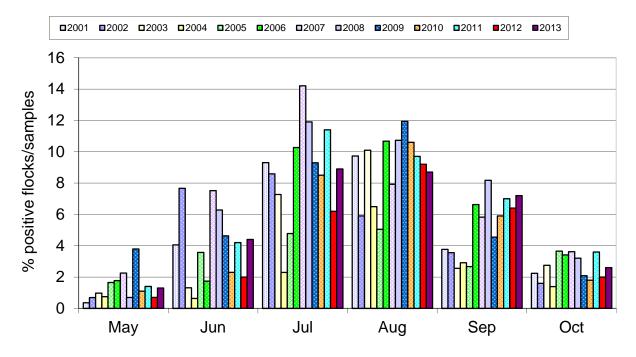
Table 1. Farms positive for Campylobacter spp. by county in May - October 2013.

County	N	No. Positive	(%)
Østfold	100	23	(23)
Akershus	14	1	(7.1)
Hedmark	130	21	(16.2)
Oppland	5	2	(40)
Buskerud	9	4	(44.4)
Vestfold	32	6	(18.8)
Telemark	2	0	(0)
Aust-Agder	5	0	(0)
Vest-Agder	2	0	(0)
Rogaland	130	19	(14.6)
Hordaland	10	1	(10)
Møre og Romsdal	1	0	(0)
Sør-Trøndelag	84	13	(15.5)
Nord-Trøndelag	119	26	(21.8)
Total	643	116	(18.0)

Figure 1. Monthly incidence of *Campylobacter* spp. in slaughtered Norwegian broiler flocks from May 2001 throughout 2013. The blue line represents flocks positive for *Campylobacter* spp., these data are based on two samples; before slaughter and at slaughter. The green line represents flocks positive for *Campylobacter* spp. at the sampling at farm before slaughter (from 2005 onwards: sampling approx. four days before slaughter). No sampling occurred for flocks slaughtered in January - April and November - December in 2009 - 2013.



**Figure 2**. Percentage of flocks positive for *Campylobacter* spp. in the pre-slaughter sample (2001 - 2013). Up to and including 2004, this sample was taken approx. one week before slaughter, from 2005 onwards, approx. four days before slaughter.



### Discussion

In the period 2002 - 2007, when all flocks were sampled twice, the results were as indicated in Table 2.

Table 2. Results from the Action Plan against Campylobacter spp. in broilers in the period 2002 - 2007.

Year	Number of sampled flocks	Number (%) of positive flocks	Number of positive flocks discovered at slaughter only*
2002	3627	228 (6.3)	127
2003	3550	175 (4.9)	85
2004	3626	118 (3.3)	58
2005	3652	132 (3.6)	42
2006	3908	190 (4.9)	48
2007	4145	237 (5.7)	58

<sup>\*</sup> This is the maximum number of flocks positive for *Campylobacter* spp. which had the possibility to reach the market without previous freezing or heat treatment.

Up to and including February 2005, the pre-slaughter samples were taken approximately eight days before slaughter, and approximately 50 % of the positive flocks were detected only at slaughter. From 1 March 2005 onwards, all flocks were sampled maximum four days before slaughter, and in 2005, 31.8 % of the positive flocks were detected at slaughter only. In 2006 this was further reduced to 25.3 %, and in 2007 the corresponding figure was 24.5 %.

From 2008 onwards, the sampling at slaughter was terminated. Comparable data to evaluate the effect of the Action Plan, and to calculate how many flocks positive for *Campylobacter* spp. which were going on the market without freezing or heat treatment are therefore lacking. Still, if one anticipate that 2008 - 2013 were equal to 2007 in respect to the proportion of positive flocks being identified at the pre-slaughter sample (approx. 75%), the seasonal distribution (approx. 80% of positive flocks are slaughtered during the six summer months) and that the number of samples equals the number of flocks, calculations can be made (Table 3).

Table 3. Estimated results from the Action Plan against Campylobacter spp. in broilers in the period 2008 - 2013.

Year	No. of investigated (positive) samples*	Estimated number of flocks**	Estimated number (%) of positive flocks	Estimated number of non-identified positive flocks***
2008	4675 (193)		257 (5.5)	64
2009	1924 (117)	4000	195 (4.9)	78
2010	2170 (110)	4400	184 (4.2)	74
2011	2282 (139)	4560	232 (5.1)	93
2012	2417 (106)	4830	177 (3,7)	71
2013	2710 (149)	5420	248 (4.6)	99

<sup>\*</sup> Equals approximately number of slaughtered (positive) flocks.

Regarding the flock prevalence, one can conclude that after some years with a positive development (2002 - 2005), the situation again got worse (2006-2008) and has varied between 3.7% and 5.1% since then. The estimated flock prevalence in 2013 follows the trend for the last few years, with the exception of 2012 which had the lowest prevalence since 2005.

For the number of flocks positive for *Campylobacter* spp. reaching the market without freezing or heat treatment, improvement was seen in 2002 - 2005, but thereafter there has been a negative trend, including 2013.

In 2009-2013, no flocks have been sampled during the six "winter months". Positive flocks in that period therefore had no possibility of being detected and could as a consequence not be scheduled for heat treatment or freezing.

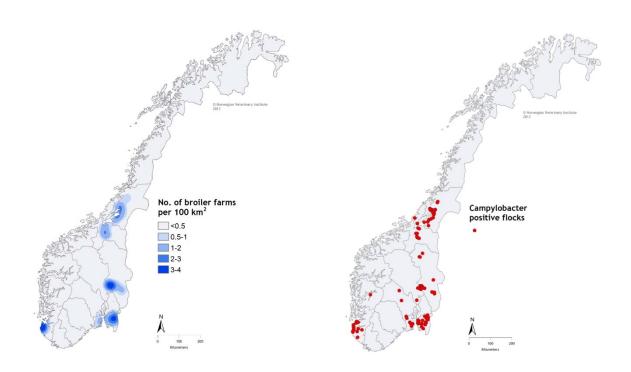
### References

- 1. Kapperud G, Espeland G, Wahl E, Walde A, Herikstad H, Gustavsen S, Tveit I, Natås O, Bevanger L, Digranes A. Factors associated with increased and decreased risk for *Campylobacter* infection. A prospective case-control study in Norway. Am J Epidemiol 2003; 158 (3): 234-42.
- 2. Hofshagen M, Kruse H, Opheim M. The surveillance and control programme for *Campylobacter* in broiler flocks in Norway. In: Fredriksen B, Mørk T (editors). Surveillance and control programmes for terrestrial and aquatic animals in Norway. Annual report 2001. Oslo: National Veterinary Institute; 2002. p. 143-146.
- 3. Hofshagen M, Tarpai A, Opheim M. The surveillance and control programme for *Campylobacter* in broiler flocks in Norway. Annual report 2011. Oslo: National Veterinary Institute; 2012.
- 4. Hofshagen M, Kruse H. Reduction in flock prevalence of *Campylobacter* spp. in broilers in Norway after implementation of an action plan. J Food Prot 2005; 68: 2220-3.

<sup>\*\*</sup>In 2009 - 2013, this estimate for the whole year is based upon number of slaughtered flocks in the period May - October.

<sup>\*\*\*</sup> The estimated maximum number of flocks positive for *Campylobacter* spp. which had the possibility to go out on the market without previous freezing or heat treatment.

Figure 3. Geographical distribution in 2013. The location of farms and farms with one or more flock positive for *Campylobacter* spp.



The Norwegian Veterinary Institute (NVI) is a nation-wide research institute in the fields of animal health, fish health, and food safety. The primary mission of the NVI is to give research-based independent advisory support to ministries and governing authorities. Preparedness, diagnostics, surveillance, reference functions, risk assessments, and advisory and educational functions are the most important areas of operation.

The Norwegian Veterinary Institute has its main laboratory in Oslo, with regional laboratories in Sandnes, Bergen, Trondheim, Harstad og Tromsø, with about 360 employees in total.

www.vetinst.no



The Norwegian Food Safety Authority (NFSA) is a governmental body whose aim is to ensure through regulations and controls that food and drinking water are as safe and healthy as possible for consumers and to promote plant, fish and animal health and ethical farming of fish and animals. We encourage environmentally friendly production and we also regulate and control cosmetics, veterinary medicines and animal health personnel. The NFSA drafts and provides information on legislation, performs risk-based inspections, monitors food safety, plant, fish and animal health, draws up contingency plans and provides updates on developments in our field of competence.

The NFSA comprises three administrative levels, and has some 1300 employees.

The NFSA advises and reports to the Ministry of Agriculture and Food, the Ministry of Fisheries and Coastal Affaires and the Ministry of Health and Care Services.

www.mattilsynet.no

